

Technical Data Sheet

Pressure / Temperature / Humidity / Air Velocity / Airflow / Sound level

KISTOCK DATALOGGER KT 220 / KH 220 / KTT 220

Temperature / Humidity / Light / Current Voltage / Impulsion / Water pressure

KEY POINTS

- · Available with or without display
- Software for configuration and data visualisation freely downloadable
- Software for configuration and data processing available as option
- Storage capacity of 1 000 000 points
- Fast data downloading (18 000 points/s)
- Up to 5 recordable parameters simultaneously
- 2 configurable setpoint alarms for each channel
- 2 lines LCD screen
- Magnetic mounting
- IP65 housing (KT 220)







CE

REFERENCES

Device reference	Display	Internal sensor		External sensor			Number of record
		Number	Туре	Number	Туре	Parameters	points
KT 220 - O	Yes	1	Temperature	1	Input for universal probe*	Temperature, humidity, current, voltage, impulsion, water pressure	1 000 000
KT 220 - N	No						
KH 220 - O	Yes	_	Temperature, Humidity, Light			Temperature, humidity, current, voltage, impulsion, water pressure, light	
KH 220 - N	No	3					
KTT 220 - O	Yes	,		2	Inputs for thermocouple probes	Temperature	
KTT 220 - N	No		-				

^{*} Input which allows to plug different compatible probes: see the optional probes and cables page 3.

HOUSING

Dimensions

93.2 x 65.2 x 30.5 mm

Weight

115 g

Display

2 lines LCD screen (for models with display) Dimensions of screen: 39 x 34 mm 2 indication LEDs (red and green) Control

1 OK key

1 Selection key

Material

Compatible with food industry environment ABS housing

Battery power supply 1 AA lithium 3.6 V battery Protection

IP65: KT 220

PC communication

1 micro-USB input

Environmental conditions of use

Air and neutral gases

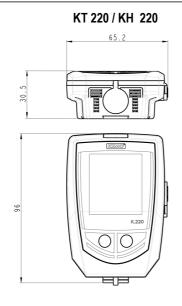
Hygrometry: from 0 to 95 %RH Maximum altitude: 2000 m

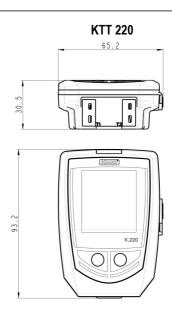
TECHNICAL FEATURES

	KT 220	KH 220	KTT 220
Units displayed	°C, °F, °Ctd, °Ftd, %HR, mV, V, mA, A, bar¹	°C, °F, °Ctd, °Ftd, %HR, lux, fc, mV, V, mA, A, bar¹	°C, °F
Resolution	0.1 °C, 0.1 °F, 0.1 %HR, 1 mV, 0.001 V, 0.001 mA, 0.1 A, 0.1 bar	0.1 °C, 0.1 °F, 0.1 %HR, 1 lux, 0.1 fc, 1 mV, 0.001 V, 0.001 mA, 0.1 A, 0.1 bar	0.1 °C, 0.1 °F
External input		Female micro-USB connector	
Input for probe	1 universal input ²	1 universal input ²	2 inputs for thermocouple probes (K, J, T, N, S)
Internal sensor	Temperature	Temperature, humidity, light	Temperature
Type of sensor	CTN	<u>Temperature and humidity:</u> CMOS. <u>Light:</u> photo-diode	Thermocouple
Measuring range	From -40 to +70 °C	Temperature: from -20 to +70 °C Humidity: from 5 to 95 %RH Light: from 0 to +10 000 lux	K: from -200 to +1300 °C J: from -100 to +750 °C T: from -200 to +400 °C N: from -200 to +1300 °C S: from 0 to 1760 °C
Accuracies ³	±0.4 °C (-20 °C <t<+70 °c)<br="">±0.8 °C (beyond)</t<+70>	Temperature: From -20 to 0 °C: ±(2% of the reading +0.6 °C) From 0 to 30 °C: ± 0.5 °C From 30 to 70 °C: ± 1.5 % of the reading Humidity: Accuracy (Repeatability, linearity, hysteresis): ±2% RH (from 15 °C to 25 °C) Factory calibration uncertainty: ±0.88 %RH Temperature dependence: ±0.04 x (T-20) %RH (if T≤15 °C or T≥25 °C) Light: ± 10 % of the reading +10 lux	K, J, T, N: From -200 to 0 °C: ±0.4 °C ± 0.3 % of the reading From 0 to 1300 °C: ±0.4 °C S: ±0.6 °C
Setpoints alarm		2 setpoint alarms on each channel	
Frequency of measurement		From 1 second to 24 hours	
Operating temperature	From -40 to +70 °C	From -20 °C to 70 °C	From -20 °C to 70 °C
Storage temperature		From -40 to +85 °C	
Battery life		4 years ⁴	
European directives	2011/65E	EU RoHS II ; 2012/19/EU WEEE ; 2004/108/EC EMC ; 2006/	95/EC

¹ Some units are available only with optional probes.

DIMENSIONS (mm)






 $^{^2}$ Input which allows to plug different compatible probes: see optional probes and cables page 3.

³ All accuracies indicated in this document were stated in laboratory conditions and can be guaranteed for measurement carried out in the same conditions, or carried out with calibration compensation.
⁴ On the basis of 1 measurement each 15 minutes at 25 °C.

KT 220 / KH 220



KTT 220



OPTIONAL PROBES AND CABLES¹

Thermo-hygrometric external or ambient probes	
NTC temperature probes	
Input current, voltage and impulsion cables	
Clamp-on ammeters	
Relative pressure probe (water pressure)	
Thermocouple probes	

¹ For more details, please see the "Measuring probes for KISTOCK dataloggers class 220" and "Thermocouple probes" datasheets.

5 recording modes

KISTOCK can record in 5 different ways:

- "Immediate" mode records values according to a predefined interval.
- "Minimum", "Maximum" and "Average" record automatically the calculation of minimum, maximum or average of measured values during an interval of recording.
- "Monitoring" mode allows to get an accurate history report during error events to help troubleshooting, without stopping the measurement logging. To proceed this way, you just have to define:
- a record interval to be used whilst the readings are beyond the setpoints.
- a record interval for the values measured during each reading beyond the setpoints.

Furthermore, you can also let your KISTOCK record non-stop ("loop" recording option).

4 types of dataset start

Once your recording mode has been set, you can launch your dataset :

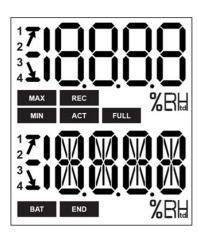
- With a delayed start (with predefined date and time)
- · With the software
- With push-button
- With "Online" option. In this case, your datasets are directly sent, saved and displayed on your PC in real time.

6 types of dataset stop

You can stop your dataset :

- According to a date and time (if it was started the same way)
- According to a period
- · According to a predefined number of recording points
- · Once the storage capacity is full
- With "Stop" option of the software
- By holding "OK" key, if this function has been previously activated by the software

DISPLAY



END DATASET is finished.

REC Indicates that one value is being recorded.

It flashes: the DATASET did not start already.

FULL Flashing slowly: DATASET is between 80 and 90 % of the storage capacity.

Flashing quickly: DATASET is between 90 and 100 % of the storage capacity.

Constant: storage capacity full.

BAT Constant: indicates that the batteries have to be replaced.

ACT Screen actualisation of measured values.

MIN

The displayed values are the maximum/minimum values recorded for the channels displayed.

3

measuring.

2 Indicates the channel number which is

____1

Indicates the alarm action type: rising or falling action.

Temperature in °Fahrenheit.

Temperature in °Celsius.

%RH Relative humidity (KH 220).

SOFTWARE



KILOG LITE: free software to download on the KIMO website (kimo.fr).
 Allows the data download (graphics and points statement) and the datalogger configuration.



- Configuration and data processing software KILOG software allows to configure, save and process your data in a very simple way.
- Software only: Ref. KILOG-3-N
- Complete set: software + 1 USB cable, Ref. KIC-3-N

ACCESSORIES

Accessories	Part numbers	Illustrations
1 AA lithium battery	KBL-AA	
Safety lock wall mount with padlock	KAV-220	
Wired extension for class 220 KISTOCK probes In polyurethane, 5 m length with male and female mini-DIN connectors Note: several extensions can be wired in order to obtain up to 25 m cable length	KRGB-5	
Data collector Collects up to 20 000 000 points from one or several KISTOCK directly on-site. Results restitution on PC of realised datasets	KNT-320	(c) (c)
USB micro-USB cable which allows to plug your KISTOCK datalogger to your PC	CK-50	Q
Neck size hand strap	KDC	A Roman Company



Only the accessories supplied with the device must be used.

MOUNTING

The KT 220, KH 220 and KTT 220 KISTOCK have a magnetic mounting, so you can fix it easily.

Magnetic mounting



REPLACE THE BATTERY



With 4 years* of battery life, the KISTOCK devices guarantee long-term measurements.

Te replace the battery:

- Unscrew the 4 screws on the back side of the device with a screwdriver.
- · Remove the back side and the old batteries.
- Insert the new battery and respect the polarity.
- Replace the back side and the 4 screws.

* On the basis of 1 measurement each 15 minutes at 25 °C.

CALIBRATION

A calibration certificate is available as option in paper format. We recommend to carry out a yearly checking.

MAINTENANCE

Please avoid any aggressive solvent.

Please protect the device and probes from any cleaning produce containing formalin, that may be used for cleaning rooms and ducts.

GUARANTEE PERIOD

KISTOCK dataloggers have 1-year guarantee for any manufacturing defect (return to our After-sales service required).

PRECAUTIONS FOR USE

Please always use the device in accordance with its intended use and within parameters described in the technical features in order not to compromise the protection ensured by the device.



BE CAREFUL! Material damages can happen, so please apply the precautionary measures indicated.



Once returned to KIMO, required waste collection will be assured in the respect of the environment in accordance to guidelines relating to WEEE.

www.kimo.fr

Distributed by:



e-mail: export@kimo.fr